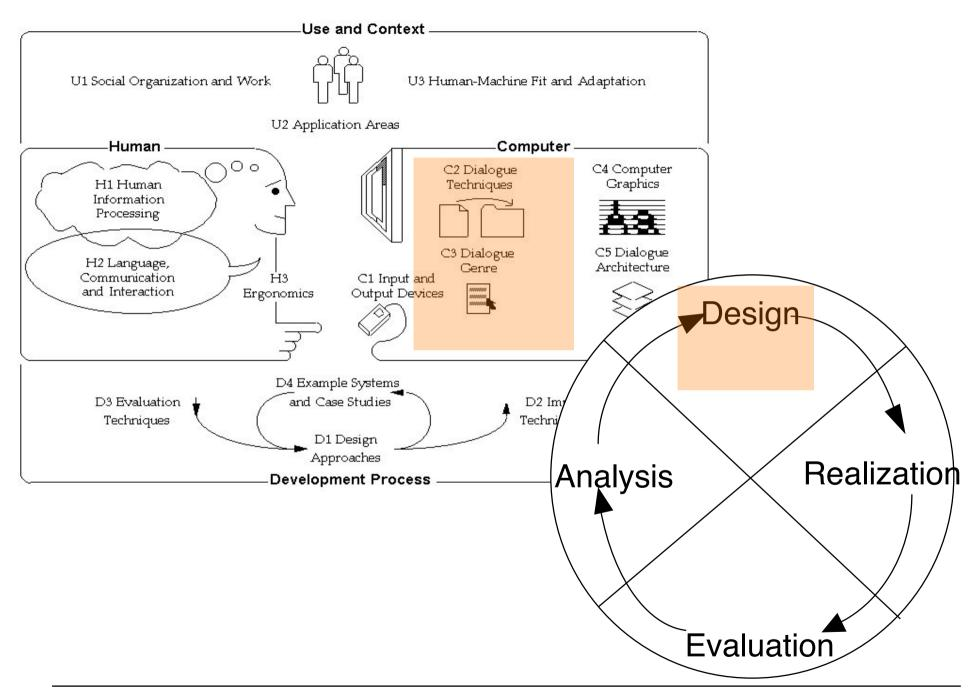
### 6 Designing Interactive Systems

- 6.1 Design vs. Requirements
- 6.2 Paradigms, Styles and Principles of Interaction
- 6.3 How to Create a Conceptual Model
- 6.4 Activity-Based Design of Interactive Systems
- 6.5 Object-Oriented Design of Interactive Systems: Metaphors
- 6.6 Tools and Methods for Prototype Design
- 6.7 Describing and Specifying Interactive Systems
- 6.8 Design Patterns for HCI



### Requirements vs. Design

- Requirements (result of analysis phase)
  - Describe what the problem is
  - Is always very application domain-specific
  - Defines users, goals, tasks, context
  - Define the criteria for evaluating final solutions and intermediate design ideas
  - Limits the possible design options
- Design
  - Describes how the solution looks like and works
  - Has to conform to the requirements
  - Is a specific selection among many possible design options (design space)
  - Has to consider general design principles beyond application domain
- Design follows the requirements
  - In general, requirements have to be known first
  - Sometimes, requirements have to be questioned during design!
    - » E.g. "let's assume we have a much larger screen than on the phone now"

### **The Solution Space**

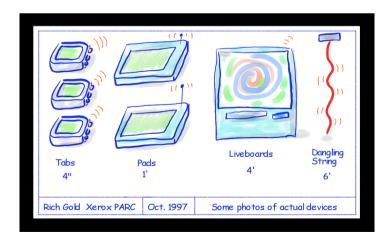
- What technologies are available to create interactive electronic products?
  - Software
  - Hardware
  - Systems
- How can users communicate and interact with electronic products?
  - Input mechanisms
  - Options for output
- Approaches to Interaction
  - Immediate "real-time" interaction
    - » Variants thereof...
  - Batch / offline interaction

### 6 Designing Interactive Systems

- 6.1 Design vs. Requirements
- 6.2 Paradigms, Styles and Principles of Interaction
- 6.3 How to Create a Conceptual Model
- 6.4 Activity-Based Design of Interactive Systems
- 6.5 Object-Oriented Design of Interactive Systems: Metaphors
- 6.6 Tools and Methods for Prototype Design
- 6.7 Describing and Specifying Interactive Systems
- 6.8 Design Patterns for HCI

### Interaction paradigms

- An interaction paradigm is "a particular philosophy or way of thinking about interaction design" Preece, Rogers & Sharp, p. 60
- The classical interaction paradigm: The Desktop
  - Single user sitting in front of standard PC
  - Variation: Collaboration of users through the desktop
- Alternative interaction paradigms: "Beyond the Desktop"
  - Ubiquitous computing
  - Pervasive computing
  - Wearable computing
  - Augmented reality
  - Tangible interfaces





### Interaction Mode vs. Interaction Style

- Interaction mode:
  - What the user is doing when interacting with a system, e.g. instructing, talking, browsing or other
- Interaction style:
  - The kind of interface used to support the mode
  - E.g. Command, Speech, Data-entry, Form fill-in, Query, Graphical, Web,
    Pen, Augmented reality, Gesture, ...



### **Principles to Support Usability (1): Learnability**

- Predictability
  - Support for users to determine the effect of an action
- Synthesizability
  - Support for users to assess the effect of past operations
- Familiarity
  - Extent to which existing user knowledge can be applied
- Generalizability
  - Support for users to extend knowledge to other similar situations
- Consistency
  - Likeness in input-output behaviour to similar situations or tasks

### Principles to Support Usability (2): Flexibility

- Dialog initiative
  - Allow the user freedom from artificial constraints on the dialog
- Multi-threading
  - Ability of the system to support user interaction for more than one task
- Task migratability
  - Ability to pass control for a task from system to user and vice versa and to share control on a task
- Substitutivity
  - Allowing equivalent values of input and output to be substituted for each other
- Customizability
  - Possibility for the user to modify the user interface to some extent

### Principles to Support Usability (3): Robustness

- Observability
  - Ability for the user to evaluate the internal system state
- Recoverability
  - Ability of the user to take corrective action after an error has occurred
- Responsiveness
  - How the user perceives the speed of communication with the system
- Task conformance
  - The degree to which the system supports the user's tasks


# 6 Designing Interactive Systems

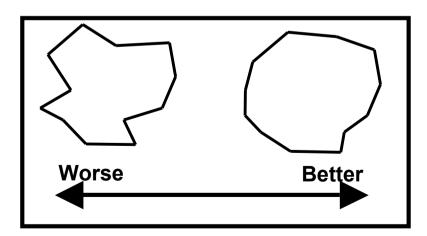
- 6.1 Design vs. Requirements
- 6.2 Paradigms, Styles and Principles of Interaction
- 6.3 How to Create a Conceptual Model
- 6.4 Activity-Based Design of Interactive Systems
- 6.5 Object-Oriented Design of Interactive Systems: Metaphors
- 6.6 Tools and Methods for Prototype Design
- 6.7 Describing and Specifying Interactive Systems
- 6.8 Design Patterns for HCI

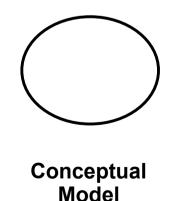
### From Requirements to First Design

- Conceptual design
  - Transforming user requirements and needs into a conceptual model
- Key guidelines for conceptual design:
  - Separate real requirements from solution ideas
  - Keep an open mind but never forget the users and their context
  - Discuss ideas with other shareholders as much as possible
  - Use low-fidelity prototying to get rapid feedback
  - Iterate, iterate, and iterate

Preece/Rogers/Sharp











- Having a good understanding of the problem space can help to make informed decisions in the design space
  - Are there problems with an existing product?
  - Why do you think there are problems?
  - Why do you think your proposed ideas might be useful?
  - How would you see people using it with their current way of doing things?
  - How will it support people in their activities?
  - Will it really help them?

### Example:

- What were the assumptions made by cell phone companies when developing WAP services?
- Was it a solution looking for a problem?





- People want to be kept informed of up-to-date news wherever they are
  - reasonable
- People want to interact with information on the move
  - reasonable
- People are happy using a very small display and using an extremely restricted interface
  - not reasonable
- People will be happy doing things on a cell phone that they normally do on their PCs (e.g. surf the web, read email, shop, bet, play video games)
  - reasonable only for a very small group of users







### First Steps in Formulating a Conceptual Model

- What will the users be doing when carrying out their tasks?
  - Interaction modes
  - Objects (data)
  - Activities (interaction styles)
- How will the system support these?
- What kind of interface metaphor, if any, will be appropriate?
- What kinds of interaction modes and styles to use?

Always keep in mind when making design decisions how the user will understand the underlying conceptual model

Good starting point: Scenarios

# The Software Engineering Way of Analyzing Scenarios (Ivar Jacobson 1999)

Conceptual terms called "class embryos", found in scenario texts

**UML** Icon:

- Boundary class:
  Type and content of user interaction
- Control class:Processes, steps, and their order
- Entity class:Persistent objects





### • Example:

"Checking a booking request:

- 1. Using the customer number, it is checked whether the customer is known.
- 2. Its is checked whether this customer already has a booking for a seminar of the mentioned course type ..."





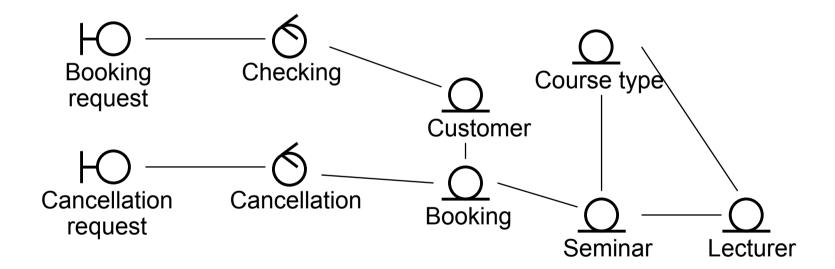




<u>O</u> Seminar

### Creating a Model by Analysing Scenarios

- Step by step analysis of all scenario texts
  - Integrate information into consistent model
  - Re-use all found conceptual terms
  - Create overview diagram (draft for class diagram)



### The Interface Design Way of Analyzing Scenarios

- Step-by-step analysis of scenarios
  - Find interaction activities
    - » Analyse interaction mode and style
  - Find interaction objects
- Rapidly map onto rough interface design
  - Which mixture of interaction styles?
  - Which concrete interfaces?
- Carry out early user prototyping
- Assess design decisions and possibly scenarios
- Two possible approaches (as in Software Engineering):
  - Focusing on activities
  - Focusing on objects

# 6 Designing Interactive Systems

- 6.1 Design vs. Requirements
- 6.2 Paradigms, Styles and Principles of Interaction
- 6.3 How to Create a Conceptual Model
- 6.4 Activity-Based Design of Interactive Systems
- 6.5 Object-Oriented Design of Interactive Systems: Metaphors
- 6.6 Tools and Methods for Prototype Design
- 6.7 Describing and Specifying Interactive Systems
- 6.8 Design Patterns for HCI

### Interaction Styles in Activity-Based Design

- Five main interaction modes with associated interaction styles:
  - Giving instructions: Issuing commands
    - » Command language, using keyboard and function keys
    - » Menu system
  - Conversing: Interacting with the system as if having a conversation
    - » Using step-by-step windows
    - » Using natural language (speech output/possibly recognition)
  - Manipulating and navigating: Acting on objects
    - » Using desktop icons
    - » Using physical or virtual objects
  - Exploring and browsing: Finding out and learning things
    - » Web style, augmented reality
  - Proactive computing: Computer acts based on assumed needs of the user
    - » Automated filtering (e.g. spam filter)
    - » Software agents





- Where users instruct the system and tell it what to do
  - e.g. tell the time, print a file, save a file
- Very common conceptual model, underlying a diversity of devices and systems
  - e.g. Unix shells, CAD, word processors, DVD player, vending machines
- Main benefit is that instructing supports quick and efficient interaction
  - Good for repetitive kinds of actions performed on multiple objects









### **Interaction Mode 2: Conversing**

- Underlying model of having a conversation with another human
- Range from simple voice recognition menu-driven systems to more complex 'natural language' dialogues
- Examples include timetables, search engines, advicegiving systems, help systems
- Recently, much interest in having virtual agents at the interface, who converse with you, e.g. Microsoft's Agents (e.g. Clippy)







### **Pros and Cons of Conversational Model**



- Allows users, especially novices and technophobes, to interact with the system in a way that is familiar
  - makes them feel comfortable, at ease and less scared
- Misunderstandings can arise when the system does not know how to parse what the user says
  - e.g. child types into a search engine that uses natural language (http://www.ajkids.com/, http://www.ask.com/) the question:

"How many legs does a centipede have?"

and the system responds:



©2006 IAC Search & Media · Privacy Policy



Web · Bilder ·	Weblogs und	Feeds · Mehr »
----------------	-------------	----------------

Wieviele Füsse hat ein Tausendfüssler?

Suche

Erweiterte Suche

Seiten auf Deutsch
 Seiten aus Deutschland
 Das Web

#### Web-Suche

#### Tausendfüßler bekämpfen

Sponsoren-Ergebnisse

Mit chem. Bayer-Präparat oder Natur Ringelblumenpulver. Jetzt bestellen www.schneckenprofi.de

#### www.antworten.de - selected mails

... antworten.de> Subject: Tausendfüssler Date: Thu, 16 Nov 2000 23 ... Priority: 3 Wieviele Beine / Füsse ... www.fuenfnullzwei.de/exhibitions/bgf/antworten-mails/tausendfuess... · Speichern

#### zorra im wald - Wieviele Füsse haben Tausendfüssler ...

Wieviele Füsse haben Tausendfüssler wirklich? ... Ja, hat gut geschmeckt. zorra.twoday.net/stories/86839/comment · Speichern

#### zorra im wald: Wieviele Füsse haben Tausendfüssler ...

Wieviele Füsse haben Tausendfüssler wirklich? ... dass einen komischen Namen hat, weil man es es sich gar ... zorra.twoday.net/stories/86839/ · Speichern Mehr Ergebnisse von zorra.twodav.net

#### RE:Lustiges Raten

Dieses Thema hat 92 Antworten und wurde 932 mal aufgerufen Bei ... wieviele füsse hat ein tausendfüßler? 1159.homepagemodules.de/t55813f5643 Lustiges Raten 5.html · Speichern

#### knuffie's hp

Wieviele Füße hat ein Tausendfüßler? ... ein Tausendfüßler hat garkeine Füße... 100-400... knuffie.oyla17.de/ · Speichern

# Interaction Style 3: Manipulating and Navigating

- Involves dragging, selecting, opening, closing and zooming actions on virtual objects
- Exploits users' knowledge of how they move and manipulate in the physical world
- Examples
  - what you see is what you get (WYSIWYG)
  - the direct manipulation approach (DM)
- Shneiderman (1983) coined the term *Direct Manipulation* (DM), triggered by his fascination with computer games at the time
- Common model in the desktop world



### **Core principles of Direct Manipulation (DM)**

- Continuous representation of objects and actions of interest
- Physical actions and button pressing instead of issuing commands with complex syntax
- Rapid reversible actions with immediate feedback on object of interest



### Why are DM interfaces so enjoyable?

- Novices can learn the basic functionality quickly
- Experienced users can work extremely rapidly to carry out a wide range of tasks, even defining new functions
- Intermittent users can retain operational concepts over time
- Error messages are rarely needed
- Users can immediately see if their actions are furthering their goals and if not do something else
- Users experience less anxiety
- Users gain confidence and mastery and feel in control

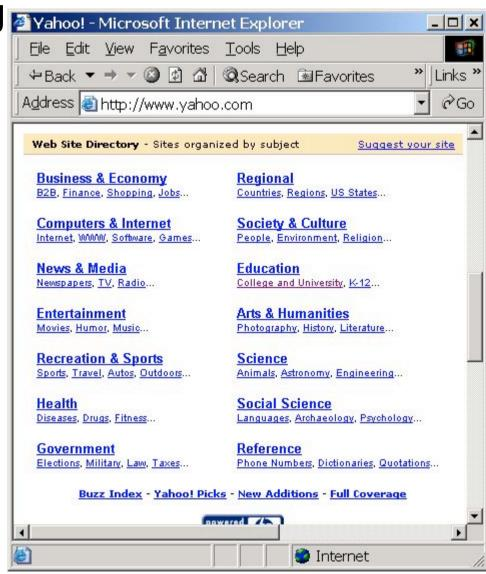


### What are the disadvantages with DM?

- Some people take the metaphor of direct manipulation too literally
  - Example: Ejecting a volume in MacOS
- Not all tasks can be described by objects and not all actions can be done directly
- Some tasks are better achieved through delegating
  - e.g. spell checking
- Can waste extensive screen space
- Moving a mouse around the screen can be slower than pressing function keys to do the same actions

Interaction Style 4: Exploring and browsing Yahoo! - Microsoft Internet Explorer

- Similar to how people browse information with existing media (e.g. newspapers, magazines, libraries)
- Information is structured to allow flexibility in the way user is able to search for information
  - e.g. multimedia, web




# 6 Designing Interactive Systems

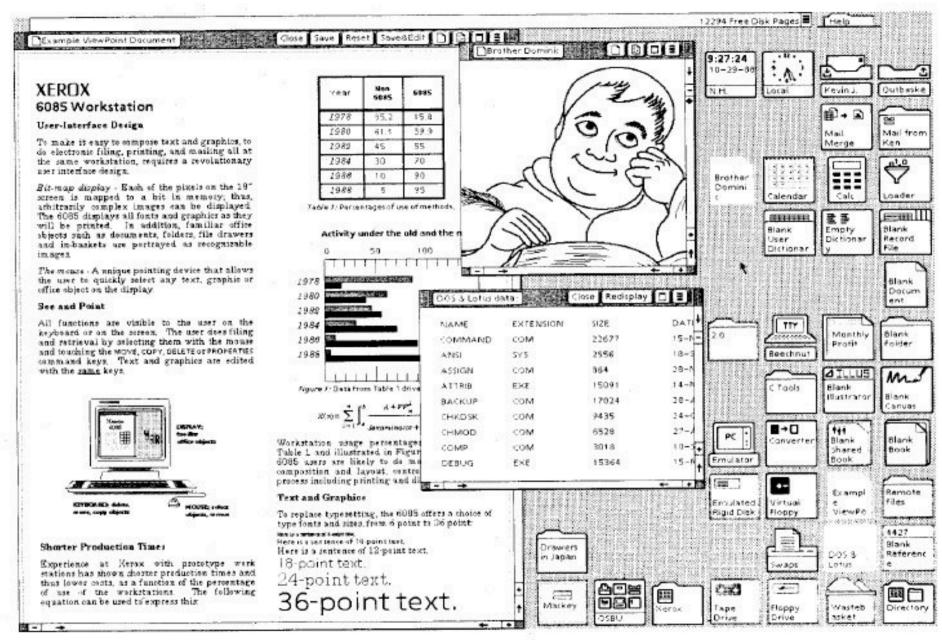
- 6.1 Design vs. Requirements
- 6.2 Paradigms, Styles and Principles of Interaction
- 6.3 How to Create a Conceptual Model
- 6.4 Activity-Based Design of Interactive Systems
- 6.5 Object-Oriented Design of Interactive Systems: Metaphors
- 6.6 Tools and Methods for Prototype Design
- 6.7 Describing and Specifying Interactive Systems
- 6.8 Design Patterns for HCI

### Conceptual models based on objects

- Usually based on an analogy with something in the physical world
- Examples include books, tools, vehicles
- Classic: Star Interface based on office objects



Johnson et al (1989)



Johnson et al (1989)

### **Interface Metaphors**


- Metaphor = "a direct comparison between two or more seemingly unrelated subjects"
  - Transfer of knowledge from another domain
- Interface designed to be similar to a physical entity but also has own properties
  - e.g. desktop metaphor, web portals
- Can be based on activity, object or a combination of both
- Exploit user's familiar knowledge, helping them to understand 'the unfamiliar'
- Benefits:
  - Makes learning new systems easier
  - Helps users to understand the underlying conceptual model
  - Can be very innovative
  - Can lead to accessibility for a greater diversity of users

### **Problems with Interface Metaphors**

- Sometimes break conventional and cultural rules
  - e.g. recycle bin placed on desktop
- Can constrain designers in the way they conceptualize a problem space
- Can conflict with design principles
- Forces users to only understand the system in terms of the metaphor
- Designers can inadvertently use bad existing designs and transfer the bad parts over
- Limits designers' imagination in coming up with new conceptual models

### **Data Mountain**

(Robertson, UIST'98, Microsoft)





### "Pile" metaphor

(Mander et al., CHI'92, Apple)

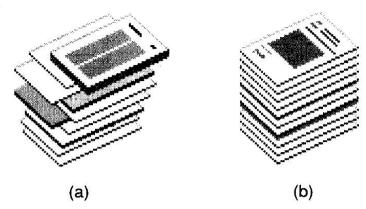


Figure 1. <u>Piles on the desktop</u>. In general, piles can contain various media, such as folders and individual documents. The pile in (a) was created by the user, and is consequently disheveled in appearance. In addition, the system can create piles for the user, based on rules explicitly stated by the user or developed through user-system collaboration. These piles have a neat appearance, as shown in (b), to indicate that there is a script, or set of rules, behind them.




Figure 2. Adding a document to a pile. If a document is positioned over an existing pile, the pile highlights to show that it can accept the new document. When the mouse button is released the document 'drops' onto the pile.

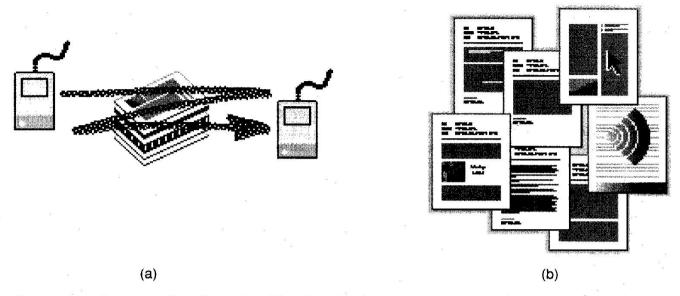


Figure 4. <u>Browsing by spreading out a pile</u>. Gesturing sideways with the mouse pointer, or with a finger in the case of a touch screen, causes the pile contents to spread out. Individual items can now be directly manipulated.

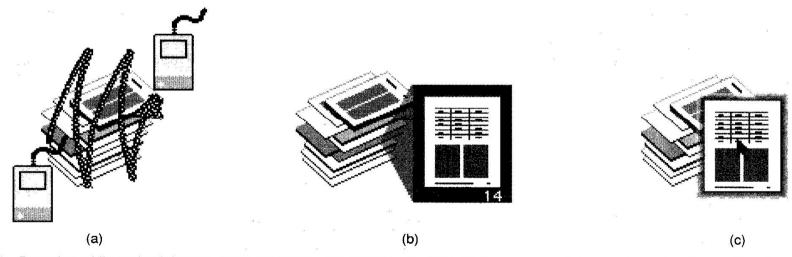
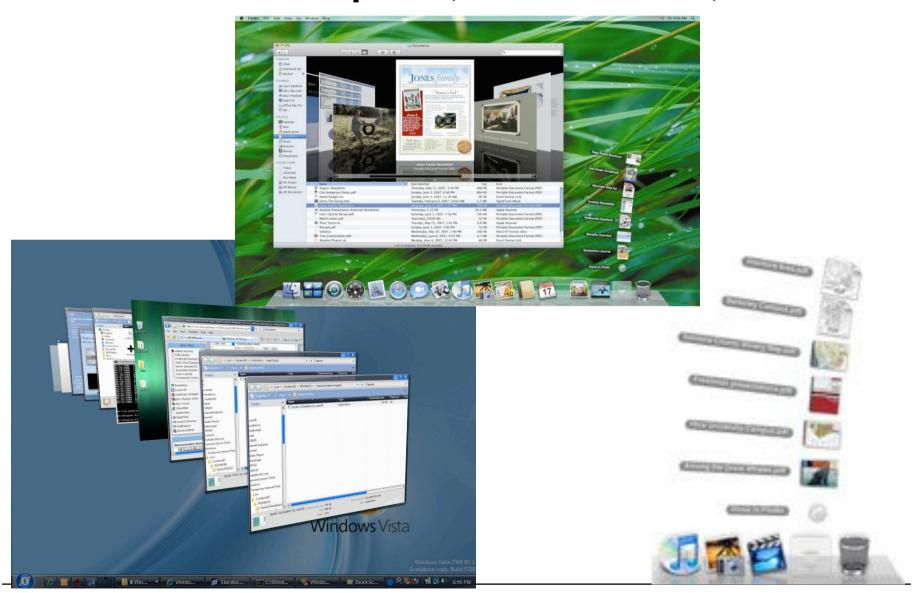


Figure 5. <u>Browsing while maintaining the pile's structure</u>. Gesturing vertically with the mouse pointer as shown in (a), or with a finger in the case of a touch screen, generates a 'viewing cone' (b) that contains a minature version of the first page of the item under the pointer. This viewing cone will follow the vertical position of the pointer; the miniature changes as the pointer moves over each item. The user can move through the pages of an item in the viewing cone by using the left and right cursor keys on the keyboard. When an item is visible in the viewing cone, it can be selected by clicking the mouse button. The item then appears next to the pile on the desktop, as shown in (c).

### 15 Years Later: "Flip 3D", "Cover Flow", "Stacks"



### Which Conceptual Model is Best?

- Direct manipulation is good for 'doing' types of tasks, e.g. designing, drawing, flying, driving, sizing windows
- Issuing instructions is good for repetitive tasks, e.g. spell-checking, file management
- Having a conversation is good for children, computer-phobic, disabled users and specialised applications (e.g. phone services)
- Exploring and browsing is good if the task is explorative
- Hybrid conceptual models are often employed, where different ways of carrying out the same actions are supported at the interface
  - Toolbar, Menus and Keyboard short cut offer same function
  - Can replace Expert-Mode and Novice-Mode in the UI